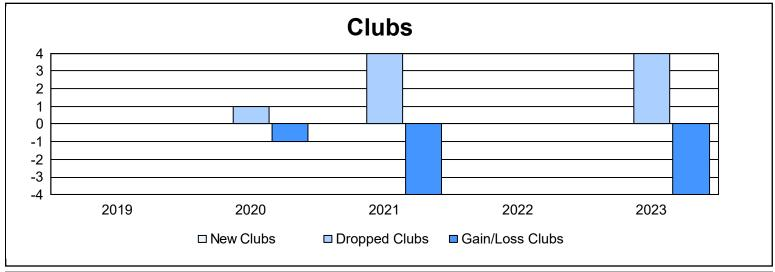
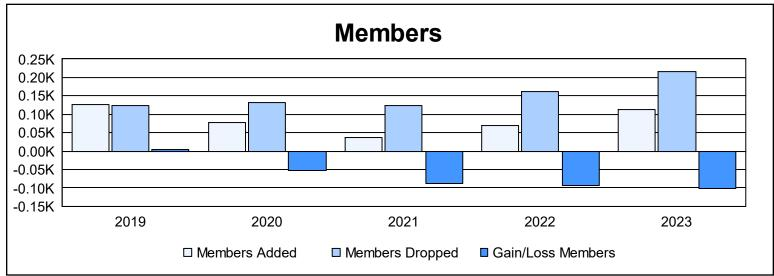
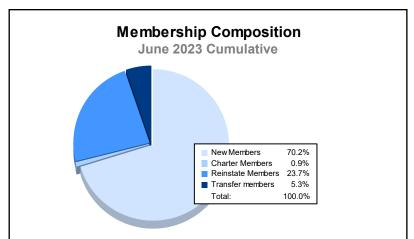
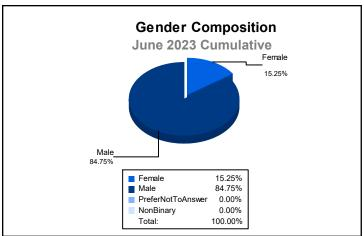
District 104 C As of June 2023 Cumulative

Year	New Clubs	Dropped Clubs	Gain/ Loss Clubs	New Members	Charter Members	Reinstate Members	Transfer Members	Total Member Added	Total Members Dropped	Gain/ Loss Members
2018-2019	0	0	0	106	2	3	16	127	123	4
2019-2020	0	1	-1	60	0	2	16	78	131	-53
2020-2021	0	4	-4	35	0	1	0	36	125	-89
2021-2022	0	0	0	65	0	2	2	69	163	-94
2022-2023	0	4	-4	80	1	27	6	114	215	-101
Average	0	2	-2	69	1	7	8	85	151	-67









MBR0065 Page 2 of 2 9/8/2023 4:13:09PM